

MiniSKiiP[®] 2

3-phase bridge inverter

SKiiP 28AC065V1

Features

- Ultrafast NPT IGBTs
- Robust and soft freewheeling diodes in CAL technology
- Highly reliable spring contacts for electrical connections
- UL recognised file no. E63532

Typical Applications*

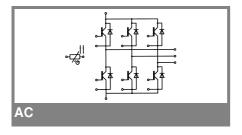
- Inverter up to 22 kVA
- Typical motor power 11 kW

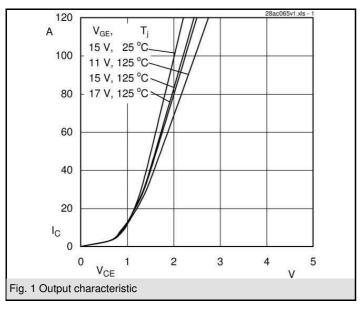
Remarks

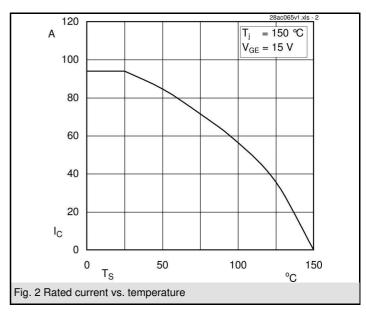
• V_{CEsat} , V_F= chip level value

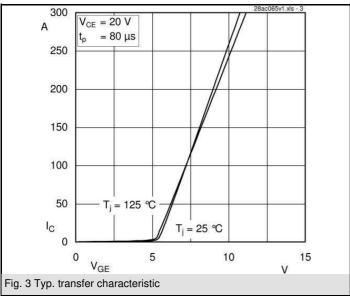
Absolute Maximum Ratings $T_s = 25 ^{\circ}\text{C}$, unless otherwise s								
Symbol	Conditions	Values	Units					
IGBT - Inverter								
V _{CES} I _C	T _s = 25 (70) °C	600 94 (70)	V A					
I _{CRM} V _{GES}	$t_p \le 1 \text{ ms}$	200 ±20	A V					
T _j		- 40 + 150	°C					
Diode - Inverter								
I _F I _{FRM}	$T_s = 25 (70) ^{\circ}C$ $t_p \le 1 \text{ ms}$	96 (71) 200	A A					
T _j		- 40 + 150	°C					
I _{tRMS} T _{stg} V _{isol}	per power terminal (20 A / spring) $T_{op} \le T_{stg}$ AC, 1 min.	100 - 40 + 150 2500	A °C V					

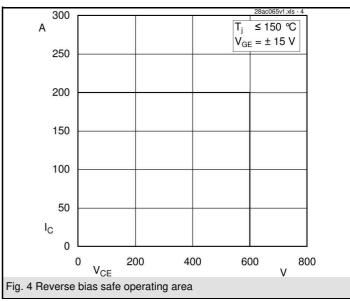
Character	istics T	T _s = 25 °C, unless otherwise specified						
Symbol	Conditions	min.	typ.	max.	Units			
IGBT - Inverter								
V_{CEsat}	I _{Cnom} = 100 A, T _j = 25 (125) °C		2 (2,2)	2,5 (2,7)	V			
$V_{GE(th)}$	$V_{GE} = V_{CE}$, $I_C = 2 \text{ mA}$	3	4	5	V			
V _{CE(TO)}	T _i = 25 (125) °C		1,2 (1,1)	1,3 (1,2)	V			
r _T	T _j = 25 (125) °C		8 (11)	12 (15)	mΩ			
C _{ies}	V'_{CE} = 25 V, V_{GE} = 0 V, f = 1 MHz		5,4		nF			
C _{oes}	$V_{CE} = 25 \text{ V}, V_{GE} = 0 \text{ V}, f = 1 \text{ MHz}$		1,1		nF			
C _{res}	$V_{CE} = 25 \text{ V}, V_{GE} = 0 \text{ V}, f = 1 \text{ MHz}$		1,3		nF			
$R_{th(j-s)}$	per IGBT		0,5		K/W			
t _{d(on)}	under following conditions		45		ns			
tr	$V_{CC} = 300 \text{ V}, V_{GE} = \pm 15 \text{ V}$		50		ns			
t _{d(off)}	I _{Cnom} = 100 A, T _i = 125 °C		335		ns			
t_f	$R_{Gon} = R_{Goff} = 12 \Omega$		40		ns			
E _{on}	inductive load		2,1		mJ			
E _{off}			2,6		mJ			
Diode - Inverter								
$V_F = V_{EC}$	I _{Fnom} = 100 A, T _i = 25 (125) °C		1,6 (1,6)	1,9 (1,9)	V			
V _(TO)	T _i = 25 (125) °C		1 (0,9)	1,1 (1)	V			
r _T	T _i = 25 (125) °C		6 (7)	8 (9)	mΩ			
$R_{th(j-s)}$	per diode		0,7		K/W			
I _{RRM}	under following conditions		92		Α			
Q _{rr}	I _{Fnom} = 100 A, V _R = 300 V		9,1		μC			
Err	V _{GE} = 0 V, T _i = 125 °C		1,9		mJ			
	di _F /dt = 2350 A/μs							
Temperature Sensor								
R _{ts}	3 %, T _r = 25 (100) °C		1000(1670)		Ω			
Mechanical Data								
m			65		g			
M_s	Mounting torque	2		2,5	Nm			

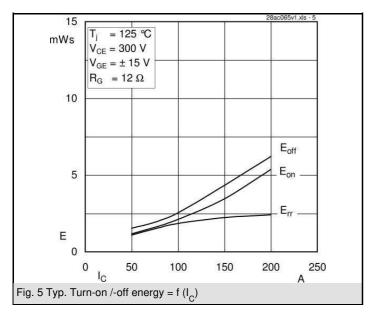


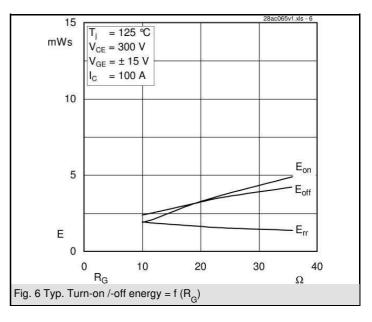


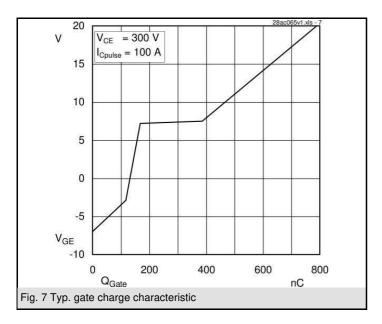


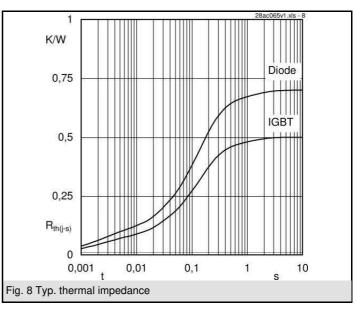


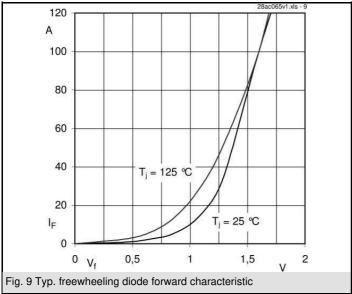


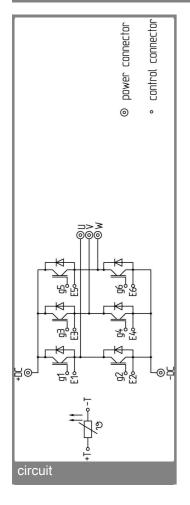


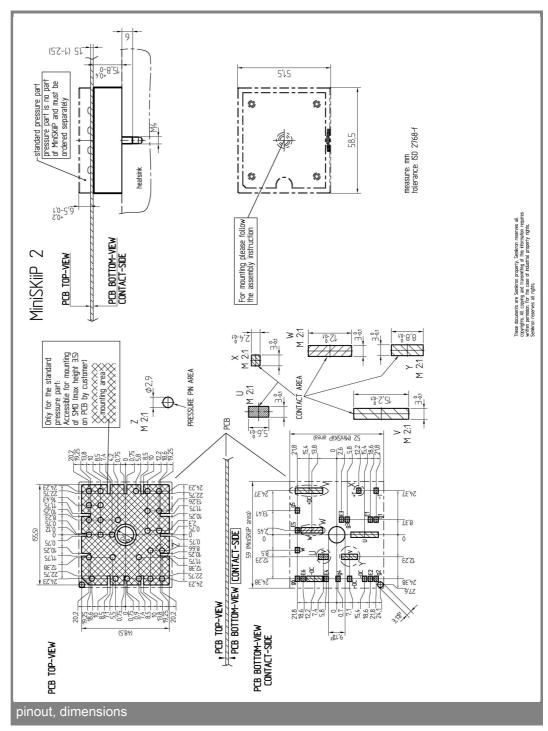












This is an electrostatic discharge sensitive device (ESDS), international standard IEC 60747-1, Chapter IX.

^{*} The specifications of our components may not be considered as an assurance of component characteristics. Components have to be tested for the respective application. Adjustments may be necessary. The use of SEMIKRON products in life support appliances and systems is subject to prior specification and written approval by SEMIKRON. We therefore strongly recommend prior consultation of our personal.